# LL1x30-E-CC-350

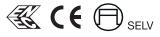
## 1x30 W Constant Current LED driver



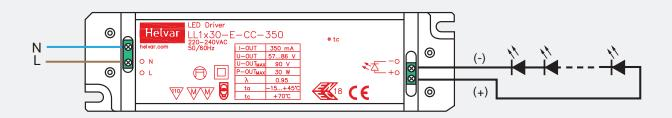
- Maximum 30 W load
- Open and short circuit protection
- Overvoltage protection
- Over temperature protection
- Suitable for Class I, II and III luminaires
- Linear enclosure with strain relief for independent use







### **Connections**



Note: Not suitable for load side switching operation.

### **Mains Characteristics**

Voltage range 198 - 264 VAC

Max mains current at full load 0.13 - 0.17 A

Frequency 50 - 60 Hz

U-OUTmax (abnormal) 90 V

### **Load Output**

Output current 350 mAMax output power 30 WEfficiency, at full load, typical  $\geq 0.90$ 

I-OUT	350 mA
P-out (max)	30 W
U-0UT	57 - 86 V
λ	0.95
η @ max	0.90

### **Operating Conditions and Characteristics**

Max.temperature at Tc point 70 °C

Ambient temperature range -15...+45 °C

Storage temperature range -40...+80 °C

Maximum relative humidity no condensation

Life time 30 000 h, at Tc max

[90 % survival rate]

### Connections and Mechanical Data

Wire size  $0.5 - 1.5 \text{ mm}^2$ 

Wire type solid core and fine-stranded

Maximum driver to LED wire length 5 m
Weight 161 g
IP rating IP20

### Conformity & Standards

General and safety requirements EN 61347-1
Particular safety requirements for d.c. or a.c. supplied

electronic controlgear for LED modules, acc. to EN 61347-2-13

Performance requirements, acc to EN 62384

Mains current harmonics, acc. to EN 61000-3-2

Limits for Voltage Fluctuations and Flicker, acc to EN 61000-3-3


Radio Frequency Interference, acc. to EN 55015

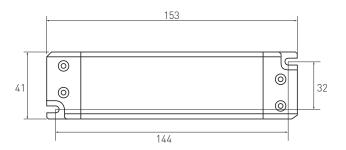
Immunity standard, acc. to EN 61547

ENEC, CE & SELV marked

Note: See page 2 for dimensions







LL1x30-E-CC-350 LED driver is suited for either in-built or independent luminaire usage. In order to have safe and reliable LED driver operation, the LED luminaires will need to comply with the relevant standards and regulations (e.g. IEC/EN 60598-1). The LED luminaire shall be designed to adequately protect the LED driver from dust, moisture and pollution. The luminaire manufacturer is responsible for the correct choice and installation of the LED drivers according to the application and product datasheets. Specifications of the LED drivers may never exceed the operating conditions as per the product datasheets.

### Wiring considerations

#### Wire type and cross section

• Please refer to datasheets connections & mechanical data

#### Wiring insulation

• According to recommendations in EN 60598

### Maximum wire lengths

• Please refer to datasheets connections & mechanical data

#### Wire connections

• Please refer to datasheets connections diagram

#### Miniature Circuit Breakers (MCB)

• Type-C MCB's with trip characteristics in according to EN 60898 are recommended.

#### LED driver earthing

- LED drivers are designed to support different luminaire classifications, like Class I or Class II fittings (no earth required). Please check the individual LED driver type for its exact safety class rating.
- For Helvar LED drivers to have a reliable operation and EMC performance, the luminaires are expected to have an earth connection. Earth connection can be left out if luminaire safety is guaranteed by its construction.
- When using a SELV-rated LED driver, then the SELV driver output has to be insulated from the luminaire earth connection (ref. EN60598-1 luminaire standard).

### Installation & operational considerations

#### Maximum tc temperature

• Reliable operation and lifetime is only guaranteed if the maximum tc point temperature is not exceeded under the conditions of use.

#### Strain Relief for independent use

- LL1x30-E-CC-350LED driver allow use both inside the luminaire and outside the luminaire. The strain relief provides reliable fastening method for the mains and LED output wiring.
- Ensure that the LED driver does not exceed temperature higher than specified on the product datasheets.
- The general preferred installation position of LED drivers is to have the top cover facing upwards.