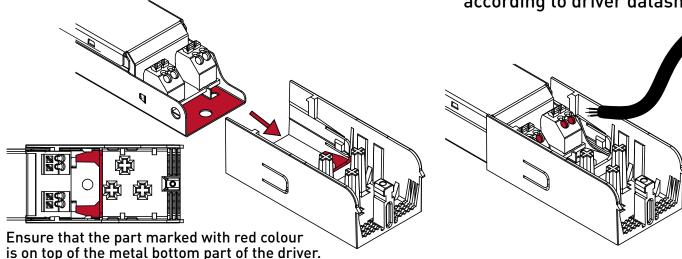
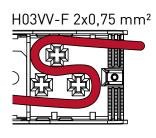


**1.** Lock the driver in the bottom part.

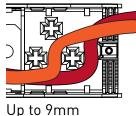




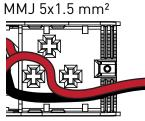
## **3.** Examples for cable mounting into strain relief:



H05VV-F 3x1,0 mm<sup>2</sup> MMJ 3x1,5 mm<sup>2</sup>



Ensure that the cable is firmly and securely mounted into the strain relief!

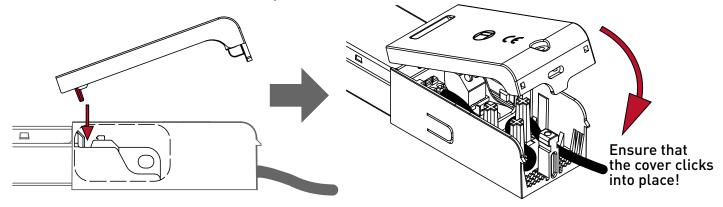


Up to 10-11mm

Make sure to fasten the screw in step 5, if connected as the black cable.



**4.** Lock the cover on the bottom part.



**5.** Optional when needed. (Screws supplied in the strain relief package)

