# freedom in lighting Helvar

#### 1x38 W Constant Current | FD driver

Product code: 5715

38 W 220 - 240 V 0 / 50 - 60 Hz

- Maximum 38.5W load
- Low current ripple, complying with IEEE 1789 recommendation
- Open & short circuit protection
- Suitable for Class I luminaires
- Load output is basic isolated from the mains
- Protected up to 2 kV power network fast transients





#### Mains Characteristics

198 VAC - 264 VAC Voltage range

withstands min 176 VAC (max. 1 hour)

max 300 VAC (max. 1 hour)

176 VDC - 280 VDC DC range

> 190 VDC starting voltage 0.17 A - 0.22 A Mains current at full load Frequency 0 / 50 Hz - 60 Hz

THD at full power < 15 % < 0.3 mA Leakage current to earth

1 kV L-N, 2 kV L-GND (IEC 61000-4-5) Tested surge protection

Tested fast transient protection 2 kV (IEC 61000-4-4)

#### Insulation between circuits & driver case

Mains circuit - Output Basic isolated Mains & output - Driver case Basic insulation

#### Load Output (basic isolated)

Output current (I\_out) 350 mA Accuracy ±5%

Ripple < 2 %\*, at ≤ 120 Hz (Low frequency)

\*) LED load: Cree XM-L LEDs

PstLM < 0.05\* SVM < 0.03\*

\*) At full power, measured with Cree XP-G LED modules.

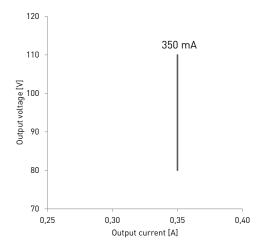
160 V

U<sub>out</sub> (max) (abnormal)

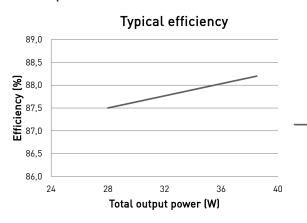
lout	350 mA
P <sub>out</sub> (max)	38.5 W
U <sub>out</sub>	80 - 110 V
PF ( $\lambda$ ) at full load	0.97
Efficiency (n) at full load	0.88

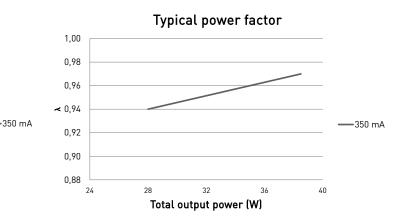


#### Operating window



#### **Driver performance**





#### **Operating Conditions and Characteristics**

Highest allowed t<sub>c</sub> point temperature Ambient temperature range Storage temperature range Maximum relative humidity (90 % survival rate) Life time

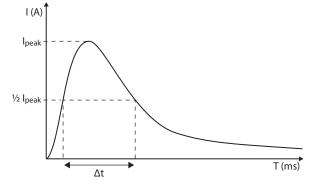
80 °C -20 °C ... +50 °C -40 °C ... +80 °C No condensation 100 000 h, at  $t_c = 70 \, ^{\circ}\text{C}$ 70 000 h, at  $t_c = 75 \, ^{\circ}\text{C}$ 50 000 h, at  $t_c = 80 \, ^{\circ}\text{C}$ 

#### Quantity of drivers per miniature circuit breaker 16 A Type C

Based on $I_{\rm cont}$	Based on inrush current I peak	Typ. peak inrush current I <sub>peak</sub>	1/2 value time, Δt	Calculated energy, I <sub>peak</sub> <sup>2</sup> ∆t
56 pcs.	95 pcs.	8 A	26 <b>µs</b>	0.0013 <b>A</b> ²s

CONVERSION TABLE FOR OTHER TYPES OF MINIATURE CIRCUIT BREAKER

MCB type	Relative quantity of LED drivers			
B 10 A	37 %			
B 16 A	60 %			
B 20 A	75 %			
C 10 A	62 %			
C 16 A	100 % (see table above)			
C 20 A	125 %			



Type C MCB's are strongly recommended to use with LED lighting. Please see more details in "MCB information" document in each driver product page in "downloads & links" section.

#### Connections and Mechanical Data

Wire size

Wire type

Wire insulation


Maximum driver to LED wire length

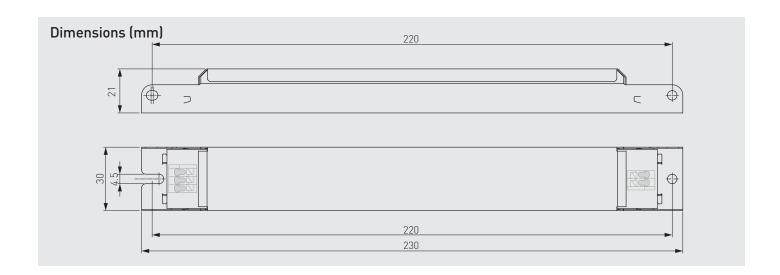
Weight IP rating

According to EN 60598 1 m 155 g IP20

 $0.5 \text{ mm}^2 - 1.5 \text{ mm}^2$ 

Solid core and fine-stranded





## Information and comformity



LL1x38-CC-350 LED driver is suited for built-in usage in luminaires. With LL1x2130-SR strain reliefs, independent use is possible too (see the LL1x2130-SR datasheet for details). In order to have safe and reliable LED driver operation, the LED luminaires will need to comply with the relevant standards and regulations (e.g. IEC/EN 60598-1). The LED luminaire shall be designed to adequately protect the LED driver from dust, moisture and pollution. The luminaire manufacturer is responsible for the correct choice and installation of the LED drivers according to the application and product datasheets. Operating conditions of the LED driver may never exceed the specifications as per the product datasheet.

#### Installation & operation

#### Maximum t<sub>c</sub> temperature:

- Reliable operation and lifetime is only guaranteed if the  $\label{eq:maximum t_continuous} \ \ \text{maximum t_c} \ \ \text{point temperature is not exceeded under the}$ conditions of use
- Ensure that the tc point temperature does not rise higher than specified on the product datasheets

#### Lamp failure functionality

#### No load

When open load is detected, driver limits output voltage according to Uout (max) (abnormal).

#### **Short circuit**

Driver can withstand output short circuit.

#### LED driver earthing

- LL1x38-CC-350/300 LED driver is a protective Class I device and designed for Class I luminaires.
- Devices with protective earth terminal marked with symbol while used in Class I luminaires must always have the earth cable connected for safety reasons.

#### Conformity & standards

General and safety requirements	EN 61347-1
Particular safety requirements for DC or AC supplied electronic control gear for LED modules	EN 61347-2-13
Thermal protection class	EN 61347, C5e
Mains current harmonics	EN 61000-3-2
Limits for voltage fluctuations and flicker	EN 61000-3-3
Radio frequency interference	EN 55015
Immunity standard	EN 61547
Performance requirements	EN 62384
Compliant with relevant EU directives	
RoHS / REACH compliant	
CE / UKCA Marked	

### Label symbols



Thermally controlled control gear, incorporating means of protection against overheating to prevent the case temperature under any conditions of use from exceeding 130 °C.